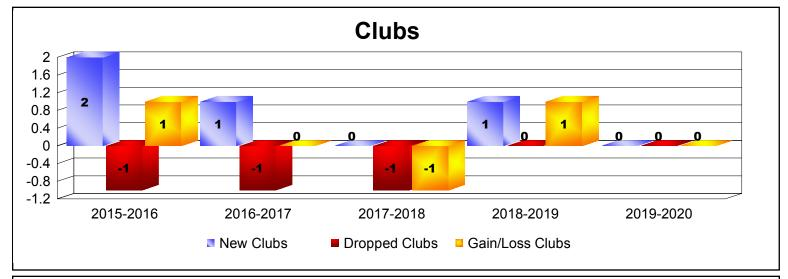
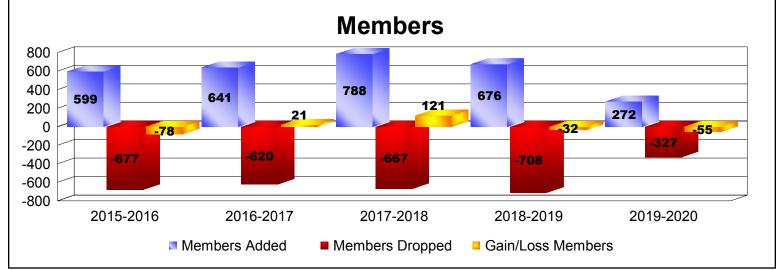
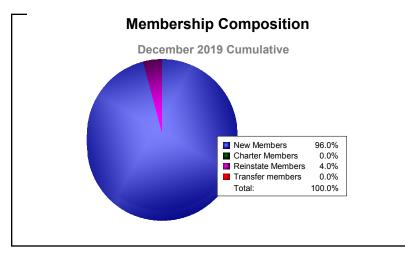
District 356 E

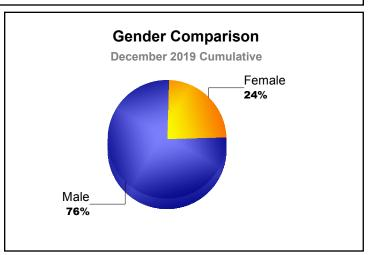
As of December 2019 Cumulative

Year	New Clubs	Dropped Clubs	Gain/ Loss Clubs	New Members	Charter Members	Reinstate Members	Transfer Members	Total Member Added	Total Members Dropped	Gain/ Loss Members
2015-2016	2	-1	1	493	69	30	7	599	-677	-78
2016-2017	1	-1	0	587	30	22	2	641	-620	21
2017-2018	0	-1	-1	765	1	17	5	788	-667	121
2018-2019	1	0	1	624	36	15	1	676	-708	-32
2019-2020	0	0	0	261	0	11	0	272	-327	-55
Average	1	-1	0	546	27	19	3	595	-600	-5









MBR0065 Page 1 of 1 1/6/2020 4:34:05AM